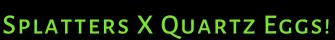
APRIL 2021 ~ ISSUE 4

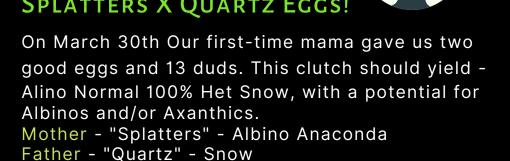
RADIANT REPTILES CANADA



WHAT'S INSIDE

- Eggs!
- Availability Update
- Quarantine
 Procedures
- Our Recommended
 Quarantine Practices
 Pg. 3-4
- Exclusive April
 Promotions





Авоит Нос Есся

The yellow egg pictured here is what is known as a "dud" - an unfertilized egg. They vary in appearance and tend to harden up shortly after being laid.

Healthy eggs vary in size, generally, they are smaller than a large thumb. Females tend to lay 5-30, averaging 15 eggs.

Hognose eggs feel more like grapes rather than chicken eggs, with the shell being soft.





We absolutely love #138's colours and contrast!

AVAILABILITY UPDATE

WWW.RADIANTREPTILESCANADA.COM > AVAILABLE WESTERN HOGNOSES

Here are just some of the stunning animals that we have now available. Please visit our "Available Western Hognose" section on our website to read more about each available animal. (We have several gravid looking females at the moment, so we are hoping for more eggs soon!)

Shipping - We are not able to ship until late spring (weather permitting) but any animal posted is able to have a non-refundable down-deposit of half of its total sale price paid to hold it.

Payment plans - We are happy to work with you to set up a payment plan.

Discounts - We offer discounts for those purchasing multiple animals, and to repeat clients.



#124 Is available again due to the client having a change of plans.





#137 Would be a potential hold-back for us if we didnt already have so many males!

QUARANTINE PROCEDURES

THIS QUARANTINE INFO CAN BE READ ON OUR WEBSITE UNDER "CARE INFORMATION"

As we go into baby reptile season we tend to see an increase in folks who have made hasty purchases elsewhere and come to ask us about their sick or non-eating animals. We of course are always happy to help where we can. However, we have noticed many keepers, experienced and novice alike, are not practicing quarantining their new animals, or are using outdated methods. There is no shame in this. We have all been there, so long as you are willing to learn and do better that is the main point.

Regardless of where you purchase your animals, including from us, you should be practicing proper quarantine procedures. Read on to learn more about it and what we recommend.

This is by no means meant to be an exhaustive list of quarantine practices, but it gives a good idea of where to start. As always, more research is better. The following might seem scary or over-excessive but we want everyone's reptiles to live long, happy, healthy lives.

With the various reptile diseases occurring all around the world, it is important more than ever to practice proper quarantine procedures. Many types of reptile ailments can remain hidden, and undetected for lengthy periods of time. For this reason, it is a good idea to quarantine for a minimum of 3 months, (ideally for 9 months.) Even then, certain diseases and parasites can hide for years. Please get your reptiles tested to make sure they are truly healthy.

Even if your new reptile was purchased from a reputable breeder, it is still crucial to quarantine and test your reptiles.

If you suspect that your reptile is ill, please seek a vet that specializes in reptile care. As mentioned above, reptiles can hide injury and ailments better than mammals, often by the time a vet is sought out it is too late.





OUR RECOMMENDED QUARANTINE PRACTICES

Ideally, you should quarantine your new reptile in a separate room away from your other reptiles. We realize this is not always an option.

Always wear throw-away gloves/sanitize your hands in-between handling your new animal, and any supplies related to it. This includes cleaning equipment, feeding equipment, decor etc. We recommend purchasing throw-away gloves, as many types of serious parasites and diseases can spread quickly.

If you have visitors that also have their own reptiles at home it is best to have them sanitize their hands (preferably wear throw-away gloves) before handling your animals. Mites can also travel on visitors clothing.

During quarantine minimize the amount of decor in your new reptile's enclosure. Porous surfaces can be a breeding home for bacteria or mites. Do not have a reptile set up in a bioactive habitat during their quarantine period.

Keep a close eye on your reptiles' water dish as mites can appear as tiny specs.


Discard any uneaten food. Do not offer it to your other reptiles.

Due to the nature of the substrate we recommend, (a paper pellet litter called "Yesterday's News"), I recommend it over using paper towel during quarantine (Unless your animal is showing signs of illness) as it is still easy to monitor the animal's faecal matter, and due to the burrowing nature of Western Hognoses, they sometimes get stressed on paper towel.

Cleaning – When you clean your animal's enclosure and related items. Everything will need to be thoroughly scrubbed with a safe soap such as Dawn Liquid Dish Soap. Rinse that off and then let the items soak in hot water.

We then rinse that off and spray the items and enclosure with 10+% Peroxide and let that sit for 15-30 minutes. (The longer the better). This is rinsed off before steaming. **CONTINUED ON THE NEXT PAGE**







CONTINUED FROM PREVIOUS PAGE

We then use a hand-steamer that reaches 205F degrees, the required temperature is a minimum of 165F. We use the steamer on everything.

Dishes and hides go in our dishwasher on the deep clean setting. (this reaches hotter temperatures for longer than the regular setting. Since learning more about Cryptosporidium, we cannot recommend enough to bring steam cleaning into your regular cleaning routine. Bleach is OK, but not as good as its made out to be. As mentioned above, we prefer 10% Peroxide as Bleach or F10 will not kill parasites like Crypto.



This is one of the many steamers we use, and the one we most recommend

CONAIR GS38 TURBO EXTREME STEAM




EXCLUSIVE NEWSLETTER PROMOTION

For April 2021 We are offering free first-access to our downloadable spring themed wallpapers for your phone and or Computer.

Enter the below address into your browser. Right-click on the image/s > save as > and save them directly to your phone/computer. Once on your system > right-click and select "Set as desktop background" Enjoy! :)

Visit the below URL to access these images

HTTP://WWW.RADIANTREPTILESCANADA.COM/APRIL-PROMO-2021





As always, we encourage questions and suggestions. If you have an idea for a future newsletter topic please email us at **RadiantReptilesCanada@gmail.com**